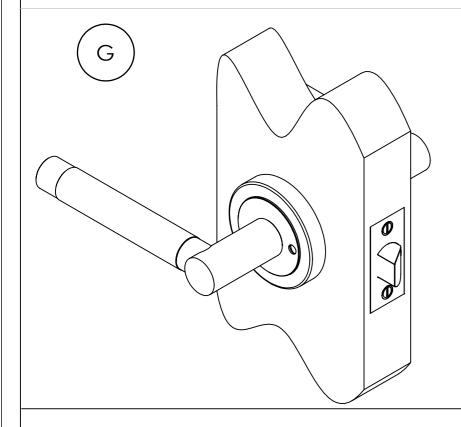
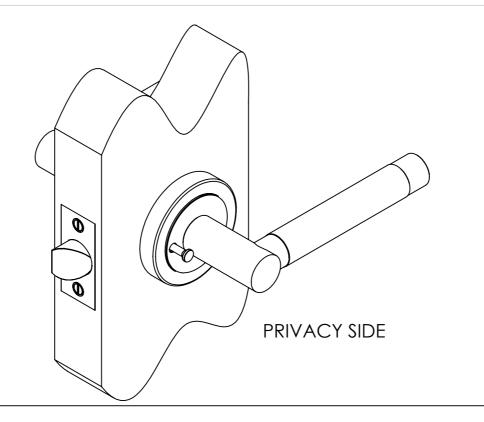
IPB-001-PRE-BORE DOOR-ROUND ROSE - PG1

TURNSTYLE DESIGNS

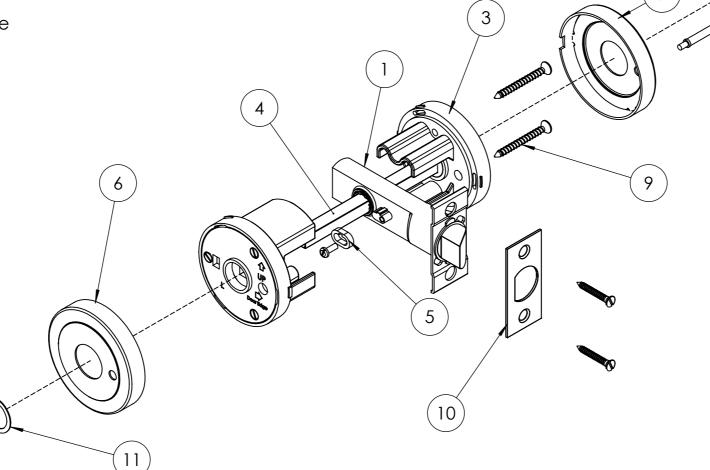
PRIVACY LATCHSET INSTALLATION INSTRUCTIONS

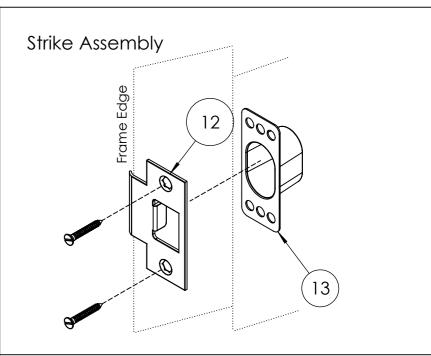




Pre-Bore-RND-Privacy Latch Set

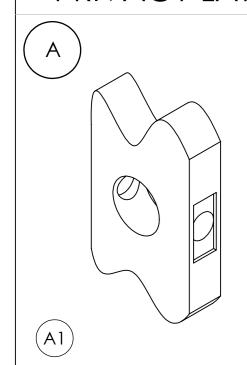
- 1. Privacy Latch with Mounting Plate
- 2. Pre-Bore Cartridge-Left
- 3. Pre-Bore Cartridge-Right
- 4. Split Spindle
- 5. Privacy Pin Stop & Fixing
- 6. Rose-RND
- 7. Rose-RND-Privacy
- 8. Privacy Pin
- 9. Pre-Bore Cartridge Fixings
- 10. Face Plate with Fixings
- 11. Spacers
- 12. Strike Plate with Fixings
- 13. Dust Box





IPB-001-PRE-BORE DOOR-ROUND ROSE - PG2 PRIVACY LATCHSET INSTALLATION INSTRUCTIONS





Fit Latch in Accordance with Manufacturers Instructions written on Latch & Cartridge

